
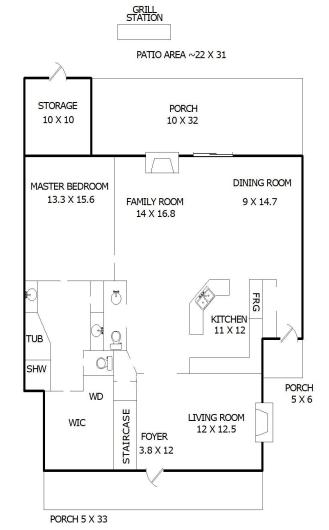
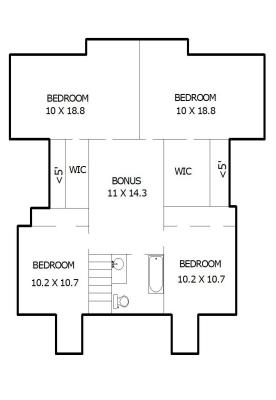
File No.







NOT TO EXACT SCALE APPROXIMATE DIMENSIONS

Sketch by Apex Sketch v5 Standard™

Comments:

FENCE

AREA CALCULATIONS SUMMARY				
Code	Description	Net Size	Net Totals	
GLA1 GLA2	First Floor Second Floor Second Floor	1571.00 1180.52 -22.00	1571.00	
OTH	Second Floor Storage	-25.80 102.00	1132.72 102.00	
Net	LIVABLE Area	(rounded)	2704	

LIVING AREA BREAKDOWN					
Breakdown			Subtotals		
First Floor					
36.2	x	6.7	242.54		
	X	33.2	338.64		
	x	23.4	989.82		
Second Floor					
	X	11.4	378.48		
2.13	X	4.0 4.0	20.00		
8.6	X X	27.4	235.64		
	X	28.4	5.68		
	x	31.2	71.76		
	x	10.8	417.96		
	x	15.5	31.00		
	x	8.8	-22.00		
3.0	х	8.6	-25.80		
12 House		(rounded)	2704		
13 Items		(rounded)	2704		